2012-2013 School Progress Report

Science Leadership Academy

Address 55 N. 22nd St. Grade Range 9-12
Philadelphia , PA 19103 Comprehensive CTE No

Phone / Fax 215.979.5620 / 215.567.2809 Admissions Category Special Admission

Website www.sla.fi.edu Turnaround Model N/A

Welcome

The School Progress Report (SPR) provides parents, families, and community members with valuable information on the progress schools are making towards District-wide goals. Each school receives a score and a corresponding performance tier at the overall and domain levels. Each school also receives two rankings: one within all schools of the same grade configuration (City Rank) and one within a peer group of schools with similar student demographics (Peer Rank). A school is designated a City Leader if it ranks first among all schools with the same grade configuration. A school is designated a Peer Leader if it ranks first in its peer group.

Scoring Summary

TIER:	■ □ □ □ INTERVENE (0-24%) □ ■ □ □ WATCH (25-49%)		□ □ ■ □ REINFORCE (50-74%) □ □ □ ■ MODEL (75-100%			MODEL (75-100%)
A schoo	RALL ol's overall score represents it nance on the Achievement, Pr Illege & Career (for high school	ogress, Climate,	Score 80%	Performance Tier MODEL	City Rank (Gap to Leader) 4th of 53 (-16)	Peer Rank (Gap to Leader) Peer Leader
The Ac	Achievement The Achievement domain measures performance on standardized assessments, including the DRA, PSSA, Keystone Exams, and ACCESS for ELLs.		51%	REINFORCE	6th of 53 (-47)	Peer Leader
standa	ress ogress domain measures grow rdized assessments and progr tion (for high schools only).		86%	MODEL	3rd of 53 (-11)	Peer Leader
	ate mate domain measures stude hool climate.	nt engagement	100%	MODEL	City Leader	Peer Leader
The Co	ge & Career Illege & Career domain measu readiness and post-secondary	_	93%	MODEL	7th of 53 (-7)	2nd of 9 (-1)

Coming in 2014-2015

Equity

The Equity domain will measure growth on standardized assessments for the lowest performers in a school.

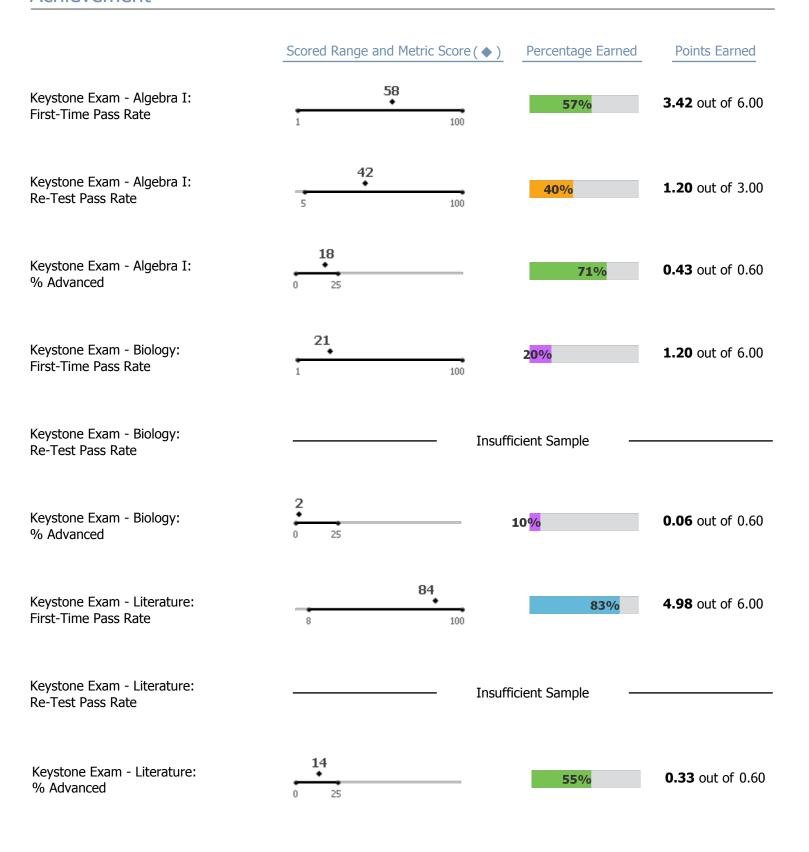
Educator Effectiveness

The Educator Effectiveness domain will measure the effectiveness of school staff.

Stakeholder Feedback

The Stakeholder Feedback domain will measure the engagement and satisfaction of parents, students, and teachers using feedback from the District-wide Surveys.

Achievement




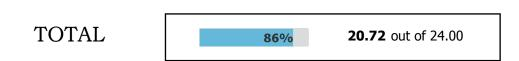
Achievement (Cont'd.)



TOTAL **51% 11.62** out of 22.80

Progress





Climate



College & Career

